

# Project Activity Report

**AUGUST 2023** 



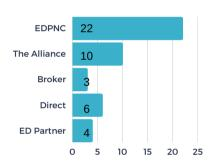


#### STATS OVER THE PAST MONTH

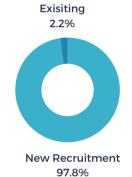
The EDC received 16 new projects/RFIs (request for information) in August and submitted sites/buildings for 7 of the new requests. There was 1 client/consultant site visit in August.

## Project Activity Highlights 📶

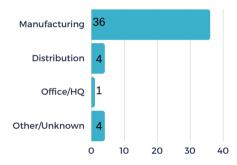




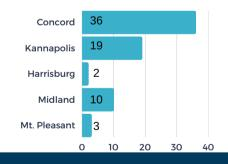
### **PROJECTS BY TYPE**



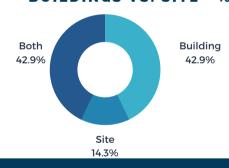
#### **PROJECTS BY INDUSTRY**



### **# OF PROJECTS BY LOCATION**



**BUILDINGS VS. SITE - %** 



戈 169

\$

**81M** 

average investmer

113K

average square feet per project

23

average acres per p

**(**) 27%

companies outside of the U.S.