

Project Activity Report

JULY 2023



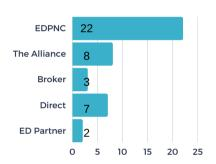


STATS OVER THE PAST MONTH

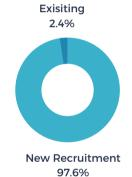
The EDC received 14 new projects/RFIs (request for information) in July and submitted sites/buildings for 10 of the new requests. There were 3 client/consultant site visits or meetings in July.

Project Activity Highlights 📶

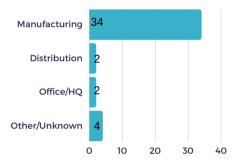




PROJECTS BY TYPE



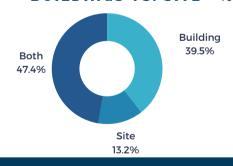
PROJECTS BY INDUSTRY



OF PROJECTS BY LOCATION



BUILDINGS VS. SITE - %



党 169

average jobs per project



76M

average investme





24%

companies outside of the U.S.