

Project Activity Report

SEPTEMBER 2023



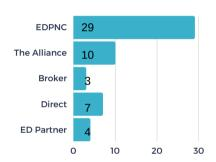


STATS OVER THE PAST MONTH

The EDC received 25 new projects/RFIs (request for information) in September and submitted sites/buildings for 13 of the new requests. There were 2 client/consultant site visits or meetings in September.

Project Activity Highlights 📶

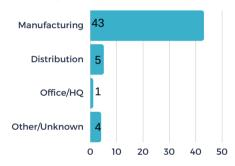




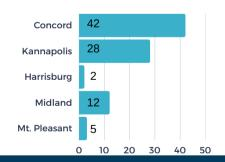
PROJECTS BY TYPE



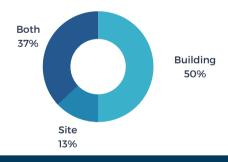
PROJECTS BY INDUSTRY



OF PROJECTS BY LOCATION



BUILDINGS VS. SITE - %



163

\$

72M

average investmer

109K
average square feet per project

23

average acres per p

25%

companies outside of the U.S.